

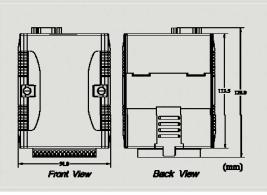
PROFIBUS Series Products

PROFIBUS Remote I/O Module





PROFI-5060



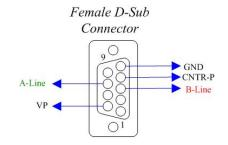
Dimensions

The PROFI-5060 is one of the PROFIBUS DP series products produced by ICP DAS. It provides the PROFIBUS DP communication protocol with any DP-Masters. The PROFI-5060 provides ±4KV ESD protection contacting for all terminals (include I/O Terminals and PROFIBUS connector). By applying the PROFI-5060, users can easily establish a PROFIBUS DP network with other DP-Masters. In advance, it can be used in the application of building automation, remote data acquisition, environment control and monitoring, laboratory equipment & research, factory automation, etc..

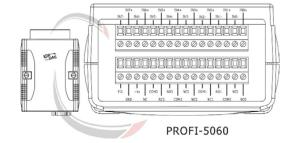
Features

- Support for PROFIBUS DP-V0 protocol
- Detect transmission rate automatically(Max. 12Mbps)
- Address 0~99 set by rotary switches
- Network Isolation Protection
- 3000V_{DC} isolation protection on PROFIBUS side
- 4KV ESD Protection (contact for any terminal).
- Wide range of power input (DC 10~40 V_{DC}) and operating temperature (-25°C~+75°C)

Pin Assignments



Pin No.	Signal	Meaning
3	B-Line	Receive/Transmit data - plus
4	CNTR-P	Repeater control signal, RTS signal
5	GND	Power ground of active terminator
6	VP	Power 5 volt of active terminator
8	A-Line	Receive/Transmit data - minus



Design Flowchart

Import GSD file to Configuration Tool	-	Select Module(s) & Parameter Setting
Programming & Running though I/O Object	•	Generate Object that map from the I/O Module.

Amplicon.com

IT and Instrumentation for industry



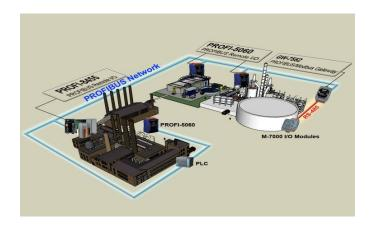
Sales: +44 (0) 1273 570 220 Website: www.amplicon.com Email: sales@amplicon.com



Hardware Specifications

Hardware					
ESD Protection	4 kV class A				
PROFIBUS Interface					
Controller	Profichip VPCLS2				
Transceiver	ADI ADM2486				
Connector	9-pin female D-Sub				
Baud Rate (bps)	9.6 k, 19.2 k, 45.45 k, 93.75 k, 187.5 k, 500 k, 1.5 M, 3 M, 6 M, 12 M				
Transmission Distance (m)	Depend on baud rate (for example, max. 1200 m at 9.6 kbps)				
Isolation	3000 V _{DC} for DC-to-DC, 2500 Vrms for bus-to-logic				
Protocol	DP-V0				
LED					
Round LED	PWR LED, RUN LED				
Power					
Power supply	Unregulated $+10 \sim +40 \text{ V}_{DC}$				
Protection	Reverse polarity protection, Over-voltage brown-out protection				
Power Consumption	1 W				
1/0					
	4 Channels (Form C)				
Digital Output	Contact Rating: 0.6A@125V _{AC} , 2A@30V _{DC}				
Digital Output	Operating Time: 3ms. Release Time: 2ms. (Typical)				
	Minimum Life: 500,000 Ops.				
	8 Channels (Sink or Source), Isolated from each other				
Digital Input	Off Voltage Level: +1V Max. On Voltage Level: +4 ~ +30V				
2 igimi input	Input Impedance: $3K\Omega$ in series with opto-coupler				
	Isolation Voltage: 3750Vrms				
Mechanism					
Installation	DIN-Rail				
Dimensions	91 mm x 128 mm x 52 mm (W x L x H)				
Environment					
Operating Temp.	-25 ~ 75°C				
Storage Temp.	-30 ~ 85°C				
Humidity	5 ~ 95% RH, non-condensing				

Application



Ordering Information

PROFI-5060 CR PROFIBUS Remote I/O Module

(8-channel Isolated Digital Input and 4-channel Relay Output)

Amplicon.com

IT and Instrumentation for industry



Sales: +44 (0) 1273 570 220 Website: www.amplicon.com Email: sales@amplicon.com